

# Your solution for digital impressions at the right price!

NeoScan™ 1000



## Fast, accurate and easy to use

NeoScan<sup>™</sup> 1000 is a fast, accurate and easy-to-use intraoral scanner that provides the possibility for a flexible workflow that saves you time and money.

- **Easy to use**
- Fast and accurate scanning
- Open system implants, prosthetics and orthodontics
- Attractive price and no license fees

The simplified USB cable connection gives you the option to share the scanner between dental chairs in your practice. No separate power source is needed.

This easy-to-use scanner is what your practice needs. Best of all, the NeoScan 1000 comes at the right price and no license fees!



## Digital dentistry made easy

When you purchase the NeoScan 1000, it includes the NeoPro software and NeoConnect cloud service with no additional license or cloud storage fees.

#### NeoPro<sup>™</sup> software

NeoPro makes your digital impressions easy and fast. It's an open system with no software license fees. Amongst other it includes scan history management, smart reminders and free of charge software updates.





Optimized scanning of metal/shining surfaces



Automatic detection of margin lines



Quadrant snapshots for aligner system



Occlusal analysis and undercut check

#### NeoConnect® cloud service

NeoConnect is designed to improve workflow efficiency. It offers a seamless, efficient and secure process for data transfer and communication with your laboratory.





No storage/cloud fees (up to 15 GB clinic, 5 GB lab)



Add all the patient data you need



Seamless process with your lab partners

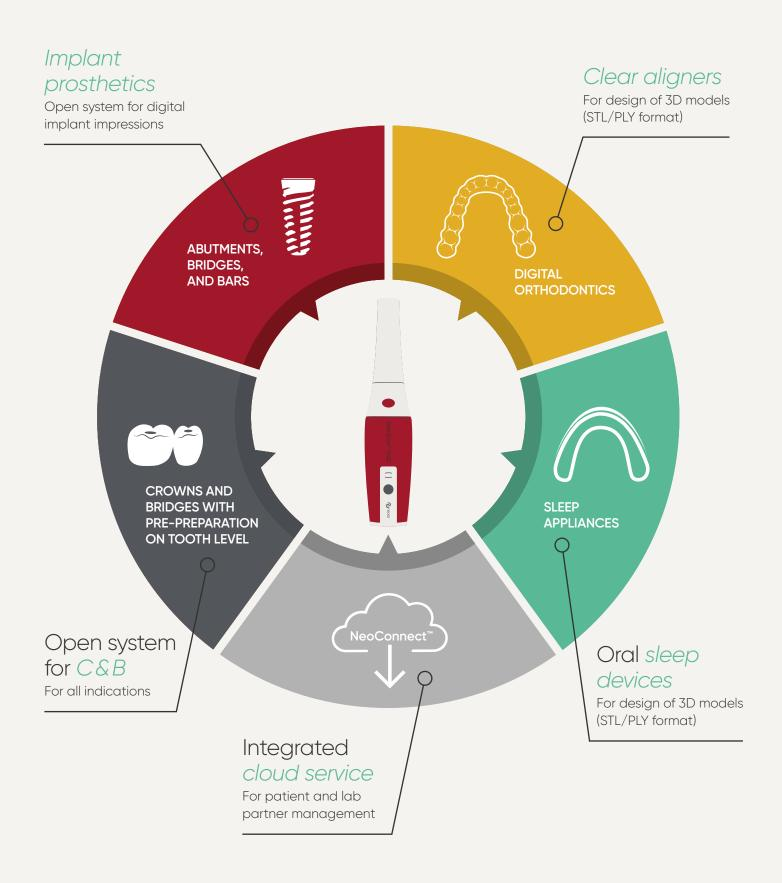


Full compliance with data privacy



## The only digital impression machine you need!

You can use your NeoScan 1000 for your digital impression needs. It generates common STL and PLY file formats. These formats are industry standards and widely accepted in open systems.

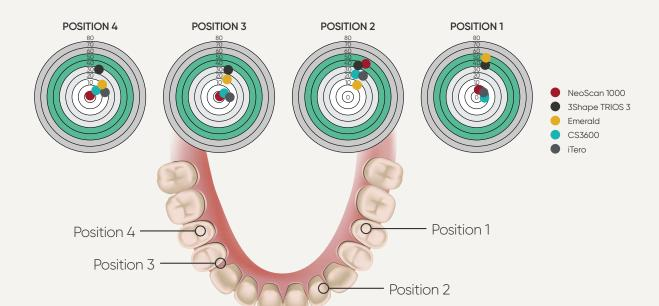


## Better or equal to industry leading scanners



Michael Braian, PHD Malmö, Sweden

Dr. Michael Braian's bullet chart shows the comparison of inter cylindrical precision on a dentated model. It shows that the NeoScan 1000 is better or equal to industry leading scanners on the market today. Watch his presentation from Neoss Integrate 2022 to learn more.



#### Clinical case

Fully digital workflow using the Esthetic Healing Abutment with ScanPeg, intraoral scanning with the NeoScan 1000 and CAD design of the customized prosthetic restoration. Watch the procedure to learn more.



Marcus Dagnelid, DDS Specialist in prosthodontics Gothenburg, Sweden



**Figure 1.** A Neoss ProActive Edge implant in position 14 with an Esthetic Healing Abutment.



Figure 2. The ScanPeg is mounted on the Esthetic Healing Abutment. Intra oral scanning is performed with the NeoScan 1000.

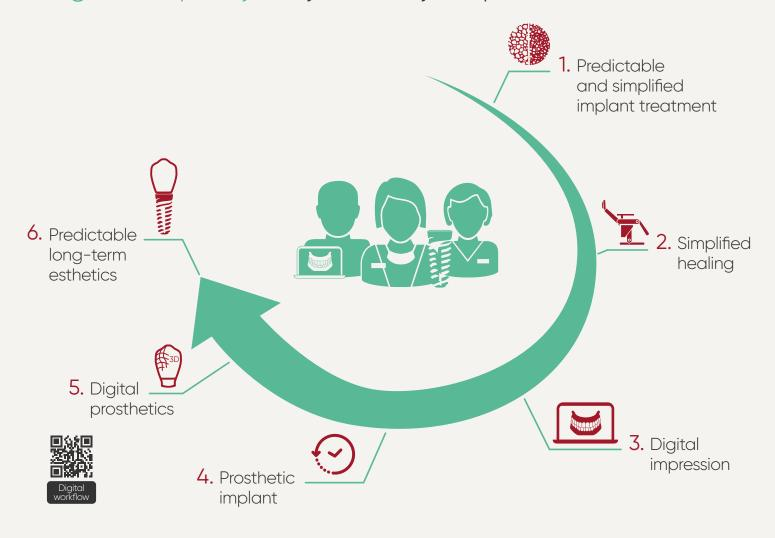


Figure 3. The scan file is sent to the laboratory for fabrication of the final restoration.



Figure 4. Final restoration, customized abutment and crown, at time of delivery.

## Digital Simplicity for you and your patients



#### Assortment & Warranties

Art. No.	Description	Art. No.	Description
91000	NeoScan 1000 Intraoral Scanner	91024	NeoScan 1000 - Warranty extension - 1 year
	Includes Handpiece, 4 tips (2 x S, 2 x L), Holder Set, Manuals, Suitcase Extended warranties are available for purchase	91026	NeoScan 1000 - Warranty extension - 2 years
91012	NeoScan 1000 Intraoral Scanner Includes 2 pcs Tip L TP102N	91027	NeoScan 1000 – Warranty extension – 3 years
91013	NeoScan 1000 Intraoral Scanner Includes 2 pcs Tip S TP103N		
91022	Trolley for Intraoral Scanner		

## UNITED KINGDOM & IRELAND OFFICE Neoss UK & Ireland Ltd

https://www.neoss.com/en-gb/cad-libraries

Windsor House, Cornwall Road, Harrogate, HG1 2PW

T: +44 1423 817 733

E: info@neoss.com

E: NeoScan: neoscan.support.uk@neoss.com

For support, please visit our webpage: neoss.com/neoscan1000

NeoScan customer support: +44 1423 533 991

Contact your local representative for product availability details. All products are not available in every market.

14825\_2 EN 23-02 © Neoss Group, 2023. Copyrights, design rights and trademarks, Neoss documents, software and designs may not be reprinted, copied or published in whole or part, without the written authorization of Neoss Group. NeoScan™, NeoPro™, and NeoConnect™ are trademarks of Neoss Group.